# Mary Jane's Cluck spring

# April 3, 2009



# A word from your Sisterhood Coordinator

# I think I caught the bug ...

This week, as I drove from my town in Central Washington to our state's capital on the western edge of the state—a field trip with my 11-year-old son, Matthew—I couldn't help but feel like I was driving from one postcard into another. We started our trip with the usual drizzly spring weather we have been experiencing here in Prosser, but quickly drove into the Cascade mountain range, with falling snow and breathtaking views around every bend. Then we were soon on the west side of the state, where the countryside was sprinkled with flowers in bloom and luscious green fields. My mind quickly darted from one scene to another, and with each one I found myself dreaming of "glamping." Yep, I've caught the bug. I find myself hunting for the perfect little vintage trailer, picking out the cutest curtain material, and plotting my adventures. My desk is now cluttered with not only seed journals but a glamping journal. Hidden in each of its pages are material swatches, theme ideas, and places I want to visit. Apparently, I'm not the only farmgirl with the bug—it seems to be spreading. A virus, a farmgirl pandemic spreading across the country at record speed—even my college girlfriend, Gail, e-mailed me this week with pictures of her darling new 1956 vintage trailer and dreams of the adventures to come. The only known cure, of course, is a glamper of my very own and a few glamping sisters in tow!

For more on glamping, check out the latest issue of MaryJanesFarm magazine, as well as MaryJane's third book, MaryJane's Outpost.

Sere' Shoom

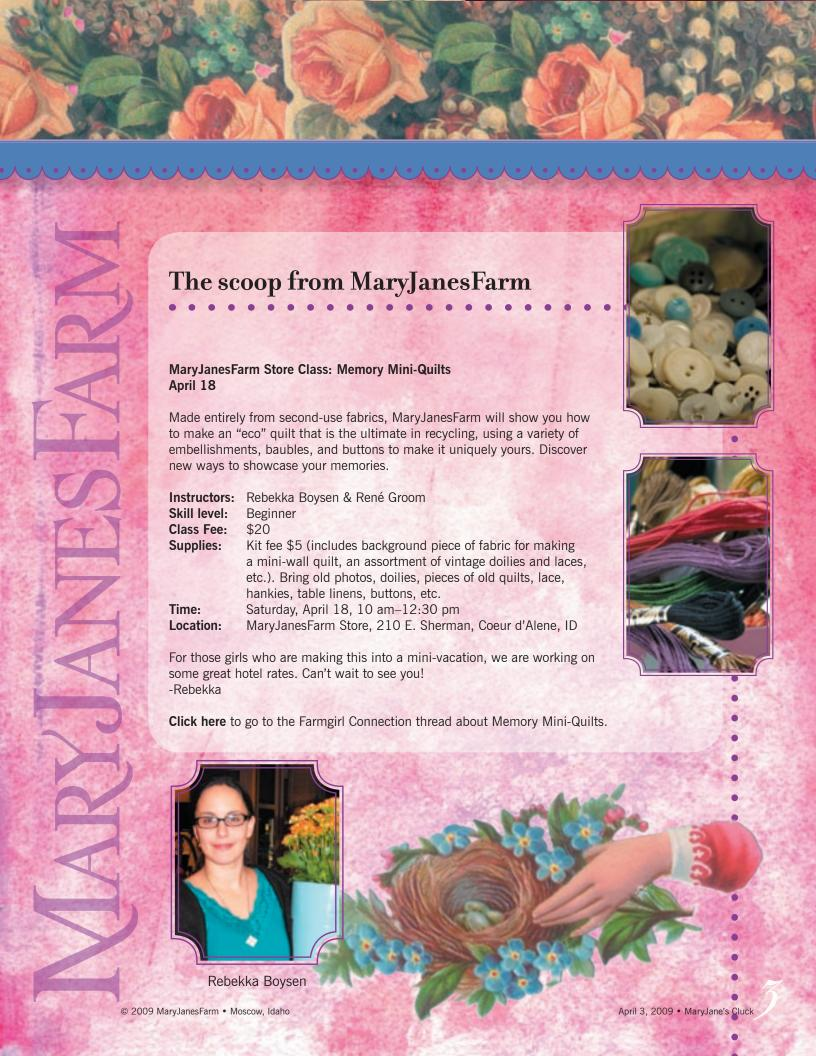
Join other "Farmgirls on the Loose" with glamping dreams of their own: Click Here


Earn a Sisterhood Merit Badge for "out-there" farmgirls: Click Here

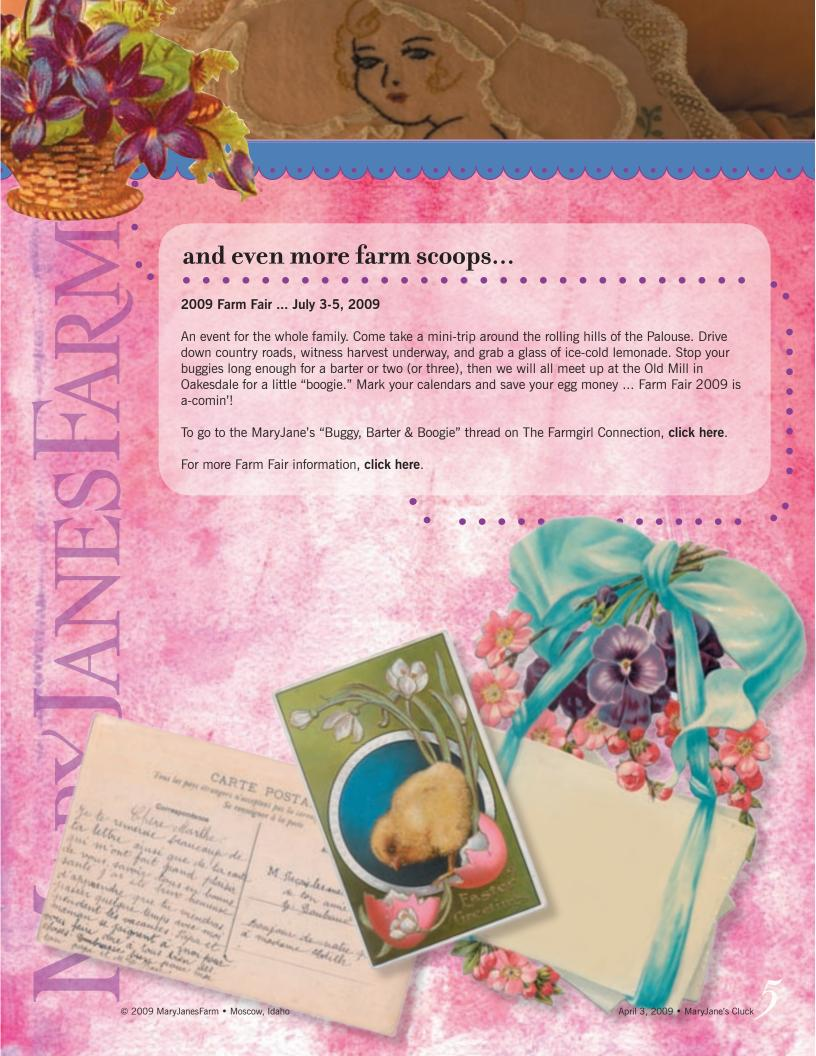
Talk with other "out-there" women over on the Outpost chatroom: Click Here











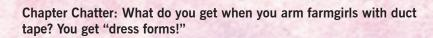
# Farmgirl Chatter

What are Farmgirls chatting about?
Check it out at The Farmgirl Connection link here!

# Henhouse/Chapter Farmgirl Challenge

MaryJane's 2009 4th of July Farm Fair ("Buggy, Barter, and Boogie") is just around the corner, and all the plans are coming together. We want to invite you to participate in the event whether you can be there in person or not. Sunday, July 5, MaryJane will be hosting a luncheon at Settler's Creek organic farm in Coeur d'Alene, Idaho (home of MaryJanesFarm Store). We are looking for farmgirls, chapters, and henhouses to adopt tables. You and your farmgirls will need to think up a farmgirl theme, put the items into a box, and mail them to Settler's Creek to be set up for the event. Or if you will be coming in person, feel free to bring the items with you, and we will collect them Friday night at the store. Each table seats eight guests. Make sure your farmgirl/chapter/henhouse name is boldly stated for all the guests to see. We will keep a list of farmgirls/chapters/henhouses that are adopting a table and farmgirls can sign up to sit at those tables when they register. We will have fun little prizes for the most creative table, for the chapter whose table tickets are sold first, for the most tickets sold, and more. So you will want to encourage farmgirls to sit at "your" table. Knives, forks, and cups are all provided; you just need to worry about the decorations (tablecloths, centerpieces, etc.). To get on the list, please e-mail me or leave a message on the thread above and I will e-mail you the address and details. Let the games begin! ...

For more information, click here.



Thursday night at our fun chapter meeting, we wrapped gals in duct tape to make MaryJane's dress forms; here are a few of them. I cannot even begin to tell you the amount of laughter that went on!

Rene~Prosser Farmgirl #185

To read more and see photos, click here.

# the chatter continues ...

# Make it Easy ~ Splitting Firewood

Now that winter is slowly leaving us, I have many downed trees on the farm. I would sure like to split all that up for firewood. Can anyone recommend the best place to get inexpensive tools to do the job and the best techniques to split firewood when you are a small woman? How much wood makes a cord too? I am thinking of hauling some of it to the hay and firewood auction to make a little money for the farm and they need it by the cord. Thanks, Sara

Read the discussion: click here.



Frost your favorite cupcakes with this delicious chocolate frosting, and garnish with fresh damsel's rocket blossoms.

# **Chocolate Cream Frosting**

1 1/4 c whipping cream 1/4 c light corn or agave syrup 1/4 c unsalted butter 1 lb semi-sweet or dark chocolate, chopped

Combine cream, syrup and butter in large, heavy saucepan. Whisk over medium heat until mixture begins to simmer. Add chocolate. Reduce heat to low and whisk until frosting is smooth, about 1 minute; transfer to medium-sized bowl. Fill a large bowl with ice. Set bottom of bowl with frosting on top of the ice. Whisk until frosting becomes cool and thickens, about 8 minutes. Place the bowl of frosting on your work surface. Using an electric mixer, beat until color lightens and just until frosting becomes thick enough to hold peaks when beaters are lifted, about 2 minutes (frosting will continue to thicken as it stands). Garnish with flower petals or whole blossoms.





# even more chatter ...



# **Knickers/Pattern Sizing Question**

Here are the waist and hip measurements for the 3 sizes of knickers.

Small waist = 44"; Small hip = 56"/Pattern size 8-10

Medium waist = 47"; Medium hip = 60"/Pattern size 12-16

Large waist = 52"; Large hip = 64"/Pattern size 18-22

I'd suggest measuring waist and hip and decide which size will fit best, taking into consideration how much ease throughout the knickers you want. In looking at other gathered pants, pattern manufacturers (McCalls, Butterick, etc.) allow 10"-12" for ease in waist.

MaryJane, Farmgirl #1 Plowin' Thru  $\sim$  giving aprons a good wrap for 45 years and counting  $\sim$ 

### Barnyard Buddies ~ All Things Sheep and Goats

We have been having a very interesting sharing at the Stitching Forum that started with my Tail Spun Yarn and has moved into all sorts of adventures into breeding, selection of genetics, and fleece information, and we felt that to continue the sharing it might be served more if we moved over here....

To catch up, you can read "Tail Spun Anyone?" in the Stitching Forum. Please feel free to ask questions and to answer questions - we have all types of fiber animals represented here and it would be wonderful to get to know them better. I have or have had Alpaca, Llamas, Angoras, and Cashmere Goats, Icelandic, Southdown, Corriedale Sheep, French Angora Rabbits, and Great Pry's (Yes, I spin dog) and have in my studio everything from plants to Yak, so let get busy and talk....

Grace Gerber Larkspur Funny Farm and Fiber Art Studio

Read more: click here.

# and the chatter goes on...

# Hogs & Quiches & Prayers Round-up: Are you taking care of yourself?

It is insane how the caregivers give and give to everyone but themselves. I am talking about you and me. As momma, daughter, sister, friend and to some honey bun, we need to take care of ourselves. So in honor of all we do, I am going to write a daily meditation here for us to take a moment and give ourselves some regenerating yummy renew.

So here is the first one (I love writing lists, so this is how I get through my to-do list. I start with an internal chore to practice throughout my day).

### #1

Listen to your body's instinctive wisdom. Our bodies communicate through the emotions of comfort or discomfort. When your body sends signals of distress, do you listen or ignore them; thinking it will go away? Give yourself permission to feel any feelings that arise through the day and don't judge yourself or feel guilty.

Hopefully that's a doable challenge. . . Heide

Read more: click here.

# Farmgirl Sisterhood News

### The Farmgirl Sisterhood

When you become an official member of the Farmgirl Sisterhood (FIND OUT HOW at www.maryjanesfarm.org/farmgirl-sisterhood) and create or join a Farmgirl Chapter, you will gain access to set up "henkeeping" in our online "Henhouses." We now have nearly 500 Farmgirl Chapters around the world where members meet regularly face-to-face, and even a few "virtual" chapters where members meet solely online. Our Henhouses will give Farmgirl Chapter members who become part

of the official Farmgirl Sisterhood a place to meet online to chat; post photos; and share instructions, tutorials, and more for just their own chapter.



# Farmgirl Sisterhood News

Earning badges this week are:

100-7400 Sisters! (Click here for photos and details. Woo-hoo is right, just look at this list)

### **Farmerette Awards:**

Nicole Meerwarth Stitching & Crafting - Expert Badge, Knitting Stitching & Crafting – Beginner Badge, Apron Ashley Meerwarth Stitching & Crafting - Beginner Badge, Embroidery

### Sisterhood Badges:

Christina Williamson

Janie Edwards

Lora Rosencrans

Chelsey Swan Stitching & Crafting – Beginner Badge, Crocheting Stitching & Crafting - Beginner Badge, Knitting

Stitching & Crafting - Beginner Badge, Sew Wonderful Gail Springman

Garden Gate - Beginner Badge, Backyard Farmer Garden Gate - Beginner Badge, Heirlooms Forever Farm Kitchen - Beginner Badge, Get It Together

Carrie Meerwarth Stitching & Crafting – Beginner Badge, Homespun Christmas Make It Easy - Beginner Badge, In the Garden - Trellis

Outpost - Beginner Badge, Disconnect To Re-Connect

Each Other - Beginner Badge, Lend a Helping Hand to Families

Cleaning Up – Beginner Badge, Shopping Green

Garden Gate - Beginner Badge, 3 R's

Farm Kitchen -Beginner Badge, Get It Together Cheryl Severeide Stitching & Crafting - Intermediate Badge, Knitting Sharalyn Paetz Ingrid Schoolkate Stitching & Crafting - Beginner Badge, Knitting Stitching & Crafting – Beginner Badge, Apron Stitching & Crafting - Beginner Badge, Crocheting

Stitching & Crafting – Beginner Badge, Apron Stitching & Crafting - Beginner Badge, Buttons

Garden Gate - Beginner Badge, Heirloom

Farm Kitchen - Beginner Badge, Get It Together Farm Kitchen - Beginner Badge, Organic On a Budget Susan Arkles

Cleaning Up – Beginner Badge, Shopping Green Cleaning Up – Intermediate Badge, Shopping Green



# the clucking continues ...

# Emerald City Farmgirls ~ Seattle Area Chapter Starting in April 2009

We are farmgirls within an hour of Seattle. Our goal is to meet for a monthly potluck to discuss and plan activities members can choose from-canning, gardening, seed/produce exchange, antiquing, sewing, farm tours, etc. We have other great ideas about green and community projects - so far we're in our 20's and 40's - all are welcome. Shoot me an e-mail if you like and we'll coordinate a date that works for everyone: **motofunroad@yahoo.com**. Thanks!

Read more: click here.

# K-Falls Farmgirls ~ The Nest is Filling

Welcome chicks! The nest is filling. Brian at MaryJanesFarm so nicely opened our henhouse door. Thank you so much, Brian! As your hen-honcho, I welcome you to use these threads to give us information about you in the bio section. I will "bee" laying eggs here about meetings and things we are doing. Welcome to the nest!

Cheryl
Farmgirl Sisterhood member #309
Klamath Falls Charming Chicks Hen-honcho

Read more: click here.



# April/May 2009 issue of MaryJanesFarm

Our April/May issue, *Glamour Camping*, has just hit newsstands, and is being shipped to subscribers now. In it, you'll find lots of recipes for summer's first crops (organic of course!), a feature article about Sisters on the Fly, lots of gardening (including a how-to for a "moveable garden"), and projects that include a quilted bath mat, crocheted and knitted rugs, an oilcloth tablecloth, and even a portable "glamping cot." You'll also find a fun article titled "Farmgirl Buzz: I feel most like a farmgirl when ..." featuring quotes from our Farmgirl Connection members.



**Click here** to subscribe to *MaryJanesFarm* magazine.



## MaryJanesFarm 2009 Calendar

There's still time to get your third annual MaryJanesFarm Calendar! Each month's top page features a full-color image from our farm and each calendar page includes dates, holidays, inspirational sayings, lunar phases and fabulous farmgirl culture. This is a Project F.A.R.M. (First-class American Rural Made) product. All 26 pages are printed here at the farm on 8.5"x 11" card stock and are bound with black spiral wire—unfolds to approximately 17" high by 11" wide. \$10. Click here to order it!

### "MaryJane's Everyday Organic" Newspaper Column

Want to help MaryJane spread the farmgirl spirit? Get in touch with your local newspaper (letter, phone call, visit) and nudge them into carrying her column, "MaryJane's Everyday Organic." Let them know you're on board and why—that you're someone who cares, who dares, and most importantly, who loves to share what MaryJane represents for you; that you want to see more of what MaryJane has put voice to; that her simple solutions for buying less, eating better, and getting more out of life are something you'd like to see them carry.

### Here's the little bit of info you'll need:

"MaryJane's Everyday Organic" weekly column is distributed by United Feature Syndicate, the same people who bring you features like Miss Manners, Sense & Sensitivity, Animal Doctor, Peanuts, and Dilbert. Newspapers can **e-mail** lwilson@unitedmedia.com to find out more. Good luck, and let MaryJane know WHO you contacted and WHEN by **dropping her a line** at column@maryjanesfarm.org.

"MaryJane's Everyday Organic" is running in The Salt Lake Tribune!
Check it out online every Thursday. Click Here
And you can look at the "More Home News" list on the left side of the page to read past columns.



# Magazines, Books, and More continues ...

# Magazine "Goodies" on the MJF Website

"For those who are looking for the Magazine portion of the website, here is the place to find additional patterns, instructions, recipes and such! Yum!" ~ Alee, Farmgirl Sister #8

To find the goodies, click here!

### Gift Items ...

Inspire yourself or inspire a friend with books, journals, note cards, and other gifts from MaryJane. From the kitchen to the campfire, there's something special here for every farmgirlat-heart.

Click here to shop on our website.

And don't forget to visit our "Product Shop" ... Click Here
There, you'll find everything from organic bed sheets to beautiful bed sets to aprons
to dolls to candles to chocolate to over 60 instant or quick-prep meals and desserts to
much, much more!





René Groom, Sisterhood Coordinator

MaryJanesFarm • Moscow, Idaho

You can contact René on her cell 509-778-1494 or her office phone 509-786-2887 or e-mail her at rene@maryjanesfarm.org.

Over 785 Farmgirl Chapters in 48 states and 7 countries and 27 Henhouses with 550 Sisterhood members ~ growing stronger every day!